KING


kingliving.com



1977 Sofa Modules Modules are easily reconfigured to suit your lifestyle and space

1977 Sofa Modules:

Purchase modules individually, or choose from convenient pre-selected packages,





Front View

Front View



Chaise Module with Armrest Top View Side View



Top View

Front View

710

(28")

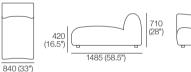
Chair Module with Armrests





Front View

Chaise Module Top View



420

Side View

Side View

890 (35")

1300

(52.25")

Top View

Side View

2-Seater Module with Armrests Side View

Front View



2-Seater Module

1470 (58")

Top View



710

(28")

Side View

960 (37.75")



Corner Module Top View

Large Ottoman

Top View

860 (34")

Curve Module Top View



950

(37.5")



1300 (51.25")

420

(16.5")









Side View

1300 (52.25")



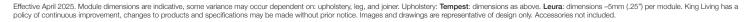


Front View

680 (26.75")

Side View









420

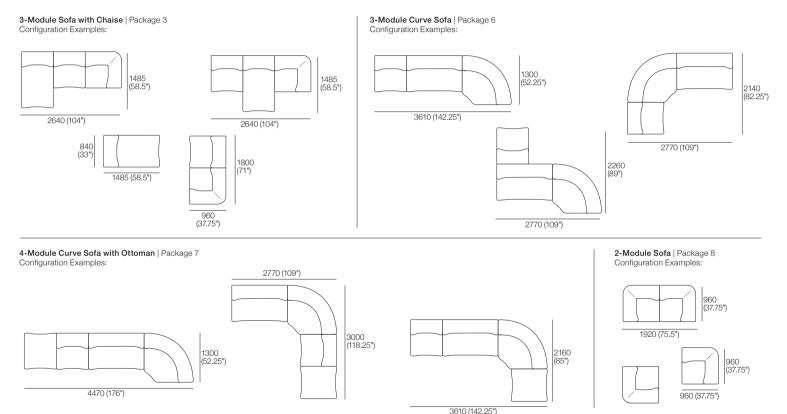
(16.5"



Front View

1977 Sofa Packages

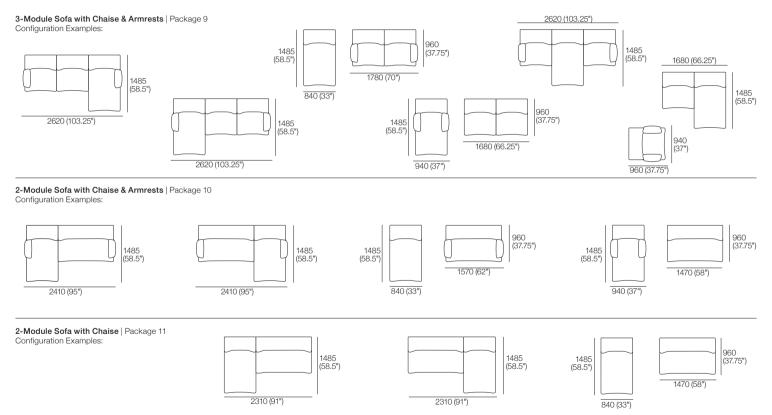
Modules are easily reconfigured to suit your lifestyle and space



Effective April 2025. Module dimensions are indicative, some variance may occur dependent on: upholstery, leg, and joiner. Upholstery: **Tempest**: dimensions as above. Leura: dimensions –5mm (.25") per module. King Living has a policy of continuous improvement, changes to products and specifications may be made without prior notice. Images and drawings are representative of design only. Accessories not included.

1977 Sofa Packages

Modules are easily reconfigured to suit your lifestyle and space

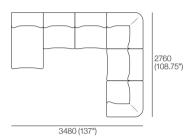


Effective April 2025. Module dimensions are indicative, some variance may occur dependent on: upholstery, leg, and joiner. Upholstery: **Tempest**: dimensions as above. Leura: dimensions –5mm (.25") per module. King Living has a policy of continuous improvement, changes to products and specifications may be made without prior notice. Images and drawings are representative of design only. Accessories not included.

1977 Sofa Packages

Modules are easily reconfigured to suit your lifestyle and space

1977 Modular Corner Sofa with Chaise 3540mm W | Package 5 Configuration Example: **1977 Modular 3 Seater Sofa 2780mm W** | Package 1 Configuration Example:





Effective April 2025. Module dimensions are indicative, some variance may occur dependent on: upholstery, leg, and joiner. Upholstery: **Tempest**: dimensions as above. Leura: dimensions –5mm (.25") per module. King Living has a policy of continuous improvement, changes to products and specifications may be made without prior notice. Images and drawings are representative of design only. Accessories not included.